The Past... The Present... The Future of Pool Cleaning Equipment

SKIMLITE

"Quality that pays for itself since 1954"

SERVICE / COMMERCIAL POLES

American-Made Commercial Grade Tubing

ELIPTILOCK POLES	FIBERGLASS POLES		5096 – (6' to 12') 🔘
3006 – (6' to 17') 匡	112F – (12' straight)	116F – (16' straight)	5009 – (8' to 16') 吃
3012 – (6' to 12') 匡	8016 - (8' to 16') 🛈	8024 – (12' to 24') 💿	
3008 – (8' to 16') 匡	PROMAX POLES		NYLON OUTSIDE LOCK
** 3118 – (8' to 16') 匡	7012 – (6' to 12') Ň	7016 – (8' to 16') ℕ	3007 – (6' to 18') 🔘
3500 – (8' to 16') 토 💿	7012E – (6' to 12') 🛈	7016E – (8' to 16') 💿	5006 – (6' to 12') (0)
** 3516 – (8' to 16') 宦 💿	7112 – (6' to 12') 🛈 Ň	7116 – (8' to 16') 💿 N	5008 - (8' to 16')
	ALUMINUM STRAIGHT PO	LES	5012 – (12' to 24') () 5016 – (16' to 32') ()
	112 – (12' straight)		5010 - (10 10 52) ()
	116 – (16' straight)		

C Internal Cam Poles are made with a unique cam plug that has been pressed into the inside pole and has a cam or shoe that is easily replaced when worn. This internal cam comes in all Dually, Brute Series, and 5009/5096 poles.

(E) EliptiLock[™] with its design builds the lock into the tubes. There are no parts to fall out or break! The outside tube is formed slightly out of round and the inside tube is equally out of round which creates the friction for the lock. Over the last 40 years, The Eliptilock has become an industry favorite of many professionals.

NIC – Nylon Internal Cam or NIC is a one piece cam that has a hole at the bottom for quicker draining. This cam is designed to be a quick on and off lock.

INTERNAL CAM



The 3118 and 3516 are heavy duty versions of the industry favorite 3008 and 3500. We have incorporated the same Eliptilock concept into stronger and thicker poles for added strength and life

DUALLY 2 & 3* Section Poles

- 9012 (6' to 12') 0 C
- 9016 (8' to 16') 0 C
- * 9018 (6' to 18') 0 C
- *9024 (8' to 24') (0 C)
- *9032 (12' to 32') (0) (C)

SNAPLITE POLES 2 & 3* Section Poles 6012 - (6' to 12') \$ *6317 - (6' to 17') \$ 6016 - (8' to 16') \$ *6323 - (8' to 23') \$



Outside Lock has been an industry favorite since 1959 and is made with the strongest plastics on the market. The male fittings are pressed onto the outside tubes with a ton of pressure to ensure they will not fall off. The female and ferrule fittings are easily replaceable when worn to maximize the lifetime of the tube.



SNAPLITE – Skimlite's newest lock design that allows you to slide and lock the pole at your desired length with a simple push of a button.

Revolutionary Pole Made for the Most Extreme Jobs

The All New CARBONLITE is unlike any pole on the market

Our new, proprietary manufacturing process makes the CarbonLite pole the absolute best Carbon Fiber pole in the industry. CarbonLite Series poles stay stiff and straight even when fully extended and are ideal for anyone who demands only the best—whether they are a dedicated service professional or a homeowner with a discerning eye. Skimlite's long history of quality continues with CarbonLite.

STIFFEST, STRONGEST, AND LIGHTEST CARBON FIBER **ON THE MARKET**




Lever Lock Mechanism

ALL LENGTHS AVAILABLE

CL411L** (EZ Ship CarbonLite 4.5'-11' Lever Lock) 🚟 🕕 CL612L* (CarbonLite 6'-11' Lever Lock) 🚟 🗋 CL615L** (EZ Ship CarbonLite 5.5'-15' Lever Lock) 🚟 🜔 CL617L** (CarbonLite 6'-17' Lever Lock) 🚟 🕕 CL815L* (EZ Ship CarbonLite 7.5'-15' Lever Lock) 🗱 ቢ CL816L* (CarbonLite 8'-16' Lever Lock) (L) CL820L** (EZ Ship CarbonLite 7.5'-20' Lever Lock) 🚟 🜔 CL823L** (CarbonLite 8'-23' Lever Lock) (L) (CarbonLite 6' Extension) 🚟 CL6XT (CarbonLite 8' Extension) CL8XT (L) - Lever Lock ***ALL LENGTHS ARE APPROXIMATE*** (XT) - Extension (2 Piece) * (3 Piece) **







Homeowner Poles

American-Made lighter weight tubing

1612 – (6' to 12' EliptiLock) €
1612e – (6' to 12' External Lock) ○
1612nic – (6' to 12' Internal Cam) N

1815 – (8' to 15' EliptiLock) 1815e – (8' to 15' External Lock) 1815nic – (8' to 15' Internal Cam) (ℕ)

SKIMLITE HAS THE IDEAL EQUIPMENT FOR YOUR APPLICATION!

1004 – (4' to 8' EliptiLock) (E) 1006 – (6' to 12' EliptiLock) (E) 2006 – (6' to 12' External Lock) (O) 1008 – (8' to 15' EliptiLock) (E) 2008 – (8' to 15' External Lock) (O) 1016 – (8' to 16' Snaplite) (S)

Specialty Poles (single ship poles)

All Brute Series poles are larger in diameter and stronger than conventional poles. These were created to satisfy those who use heavy vac systems or who just prefer to have the absolute heaviest and strongest aluminum pole available. Brute Series poles also have the ability to achieve even longer length by simply snapping on 54321's which are 8' extensions (see below).

54321 – This 8' extension allows for all Brute Series poles to achieve any desired total length. Each 8' extension is easily snapped on with stainless steel clips. For example: The Brute Series pole 9816 is an

PLICATION!



Internal Cam Poles are made with a unique cam plug that has been pressed into the inside pole and has a cam or shoe that is easily replaced when worn. This internal cam comes in all Dually, Brute Series, and 5009/5096 poles.

E EliptiLock™ with its design builds the lock into the tubes. There are no parts to fall out or break! The outside tube is formed slightly out of round and the inside tube is equally out of round which creates the friction for the lock. The EliptiLock has become an industry favorite of many professionals and out sells any of our other poles.

N NIC – Nylon Internal Cam or NIC is a one piece cam that has a hole at the bottom for quicker draining. This cam is designed to be a quick on and off lock.

Outside Lock has been an industry favorite since 1959 and is made with the strongest plastics on the market. The male fittings are pressed onto the outside tubes with a ton of pressure to ensure they will not fall off. The female and ferrule fittings are easily replaceable when worn to maximize the lifetime of the tube.

SNAPLITE – Skimlite's newest lock design that allows you to slide and lock the pole at your desired length with a simple push of a button.







All poles with an EZ-Ship logo can ship as a single item via "SMALL PARCEL"



BRUTE 2, 3*, & 4** Section Poles

- **9416 (5' to 15') © 9816 – (8' to 16') © *9618 – (6.5' to 18') © *9824 – (8.5' to 23.5') ©
- *5432 (8.5' to 23.5') 54321 – (8' Extension for above poles)

8'-16' telescoping pole. By adding one 54321 to this pole you can achieve a total length of 24'. Why not add another to achieve a total length of 32'? The 54321 is a simple way to make any Brute Series pole extremely versatile.

EZ-SHIP STRAIGHT POLES

EZ-SHIP poles are designed to eliminate costly freight charges. We use our conventional commercial/service grade quality



aluminum and design them to easily snap together with stainless steel clips (eliminating a need for any locking cams). Each set comes with a hand grip and solid aluminum extensions to achieve your desired length.

#318 - (6' to 18') #216 - (8' to 16') #324 - (8' to 24')

Spartan Brushes and Rakes

Due to popular demand, Skimlite is now offering an imported price competitive line of Brushes that are still service quality. Spartan Brushes come with ALL METAL handles for extra strength, as well as Patented magnetic end caps. These magnetic end caps add 4" of extra bristle length, and makes removing metal objects from the bottom of the pool a simple task.

Due to popular demand, Skimlite is now offering an imported price competitive line of Leaf Rakes that are still service quality. The Spartan Series Rakes have the shape of conventional Rakes as well as a leafing edge around the entirety of the Rake. All components of the Spartan rake are easily replaceable.

SP100 SP101 SP102

SP200 Spartan Standard Rake w/Deep Net SP101 SP202

Spartan Fine Mesh Net

SP300 Spartan Rake Standard w/Fine Mesh Standard Rake Rim Replacement SP101 SP302 Fine-Mesh Replacement Net

Spartan 19" Wide Mouth Deep Net

Spartan 19" Wide
Wide Mouth F
Wide Mouth

Spartan Easy Flip/Rag Bag

SP500	Spartan E
SP101	Standard
SP502	Spartan E

Spartan All Grit Brush 22"

SP1022 – Pebble "Grit" Brush

The Stainless Steel Replacement

- Silicon Carbide (same material used on street sweepers)
- Does not Rust like stainless steel
- Does not Poke like stainless steel
- Thicker, larger, and longer lasting Bristles than stainless steel that make it ideal for rougher surfaced pools such as Pebble tech and, Diamond brite,
- Safe to use on new plaster pools unlike stainless steel
- Floats does not sink like stainless steel making it easy to skim if bristles become dislodged
- Treats black algae without scratching pool surfaces unlike stainless steel

Spartan All Purpose Nylon Brush 22"

SP2022 – All purpose PBT (Polybutylene) Brush

The PP (Polypropylene) Replacement

- PBT is stronger, thicker and harder than the standard PP bristles used in the industry which allows for more efficient brushing
- PBT does not become brittle and deteriorate quickly like PP
- PBT is heat and cold resistant when compared to PP (a weather sensitive material)

Spartan Combo Brush 22"

SP3022 - Combo 50/50 Brush

• Combines Grit (SIlicon Carbide) and PBT (Polybutylene) bristles for the best of both worlds



Spartan Standard Rake

Spartan Standard Rake Standard Rake Rim Replacement Standard Rake Net Replacement

Spartan Deep Net

Standard Rake Rim Replacement **Standard Deep Net Replacement**



le Mouth Deep Net **Rim Replacement** Net Replacement



asy Flip Rake/Rag Bag Rake **Rake Rim Replacement** asy Flip Replacement Net



Detail of Easy Flip's larger mesh pattern

Leaf Skimmers & Rakes handcrafted 100% in the USA

For over 60 years, professionals and homeowners alike have relied on Skimlite's guality leaf skimmers and rakes. Today we still hand make over 15 models and designs 100% in the USA.

Stainless Steel Leaf Rakes and Skimmers

In 1954, Skimlite combined the strength of 304 stainless steel and plated spring steel fabricated to a solid handle to create the first light weight skimmer for the swimming pool Industry. These original leaf skimmers and rakes are made to provide many years of use for the commercial pool application or homeowner.

Round Skimmer 4" RKFC Leaf Rake w/10" Fine Pocket R4C Square Skimmer 4" R16C Leaf Rake w/16" Fine Pocket S4C R8C Round Skimmer 8" RK88 Leaf Rake w/16" Coarse Pocket S8C Square Skimmer 8'



Durapro Series

This design uses our original plated spring steel frame which wont rust, corrode, or break under normal use. The net is adhered to the frame with our patented method and has protective vinyl tubing around the frame that can be replaced when worn.

- SS4 Square Skimmer w/4" Pocket SS10 Leaf Rake w/10" Pocket
- SS8 Square Skimmer w/8" Pocket SS16 Leaf Rake w/16" Pocket

Skimlite's Maxi Series: M-16

Skimlite's Maxi Series incorporates many of the great features of our previous models into our patented design. The Pocket "stays" are sewn into the pocket to create a large opening for skimming, yet closes when pulled straight back. Using the Maxi Series like a brush on the bottom of a pool makes cleaning even the dirtiest of pools a snap! By keeping the pocket open, emptying this rake is even easier. Whether you use the leafing edge or the rounded edge of the protective tubing, the Maxi Series allows debris to float into the pocket with very little effort.

M-16 20"x10" frame w/16" pocket

M-80 20"X10" Frame w/16" Coarse Mesh pocket




Promax

The Promax rake incorporates many of the great features of our previous models, however has the conventional shape of standard rakes. This rake is light weight and flows through the water with very little effort.

7217 20x10 Frame w/16" pocket


Replacement Parts

(0) - Largest Outside Pole (M) - Medium Middle Pole (I) - Smallest Inside Pole



Cam plug for:5009, 9016, Cam shoe for: 5009, 9016

Ferrule fitting: 3007 (0), 3500, 5006, 5008, 5012, 5016, 7112, 7116, 9018 (O), 9024 (O), 9618 (I), 9016, 9018 (O), 9024 (O), 5432 (I), 9824 (I) 9618 (I), 9824 (I) 9416 (M), CL612 CL816, CL617 (0), CL823 (0)



(I), 8016, 9018 (I), 9024 (I),

2008 (0)

9416 (0)

201

55531

1612E, 1815E


Male fitting for: 2006, 2008,

Red grip for: 303418

9416 (I), CL617 (I), CL823 (I)



905 Cam shoe for: 9018 (I). 9024 (I), 9416 (I)



9824 (I)



Ferrule fitting for: 1612e (0), 1815e (0), 2006 (0),

Replaceable Snaplite But-Replaceable Snaplite ton for: 6012, 6016, 6317 (0), 6323 (0)



Guide fitting for: 3008

301B

Guide fitting for: 3006 (0), 5009, 7012, 7016









Male fitting for: 8016, 8024



Red grip for: CL615L CL617L, CL820L, CL823L



Small Plastic V-Clip for all Large Plastic V-Clip for all Spartan and Spring Steel Skimmers

Spartan Series Brushes

Large Carbon Body for: CL411L, CL612L, CL615L, CL617L, CL,815L, CL816L, CI 820L. 77CI 823L



9816 (0), 9618 (0), 9824 (0),

202

55531D

SP213

Red grip for:

Female fitting for: 2006,


2008, 1612e, 1815e



9018 (O), 9024 (O), 9618 (I),



7012E, 7016E, 9016, 9018 (O), 9024 (0), 5038 (0), 5432 (I), 9618 (I), 9824 (I), 9416 (M)





501

Male fitting for: 3500, 5006,

Button for: 6317 (I), 6323 (I) 5008



705

Replacement cam for:

7012, 7016, 7112, 7116



9416 (0)

105











Cam for: 1612NIC, 1815NIC



Small Carbon Body for: CL411L, CL615L, CL617L, CI 820L. CI 823L



Female fitting for: 3007 (0), 7012E, Black grip for: 5009, 9016, 7016E, 9016, 9018 (0), 9024 (0), 5038 (O), 5432 (I) 9618 (I), 9824 (I), 9416 (M), CL612, CL816, CL617 (O) CI 823 (0)




Female fitting for: 3007 (I), 5038 (I), 9018 (I), 9024 (I), 9416 (I), CL617 (I), CL823 (I)



Female fitting for: 3500, 5006 5008



Male fittingfor: 7112, 7116



Male fitting for: 5432 (0), Female fitting for: 5432 (0), 9816 (0), 9618 (0), 9824 (0), 9816 (0), 9618 (0), 9824 (0), 9416 (0)



Extention C-Clip for: 5432, 324, 318, 216



Snaplite Small Body for: 6317, 6323



Lever for all Lever Lock Carbonl ite Poles



5432



Black grip for: 3006, 3007, 8016, 8024, 9018, 9024



White grip for: 3008, 3500, 5006, 5008, 216, 318, 324



Female fitting for: 7112, 7116



Red grip for: 7012, 7016. 7012E, 7016E, 7112, 7116, 9816, 9618, 9824



Red grip for: 6012, 6016T



Snaplite Large Body for: 1012, 1016, 6012, 6016 6317,6323



Stainless Steel V-Clip



Custom Poles

At Skimlite. Poles are our specialty, and we have the capability to manufacture all different types of poles for many different applications. Since 1954, when Robert Conrad founded Skimlite, we manufactured exclusively for the swimming pool industry. Over the years, we have expanded into other industries; with the pool industry still as our primary focus. For Inquiries on larger volume custom products, please visit our website at **skimlite.com** and email **Customerservice@skimlite.com**. We will always continue to innovate to manufacture high quality products you can depend on. Thank you for continuing to support our small family owned business.





C



SKIMLITE.COM

www.instagram.com/mfgskimlite www.facebook.com/SkimliteMFG