## BigRide™





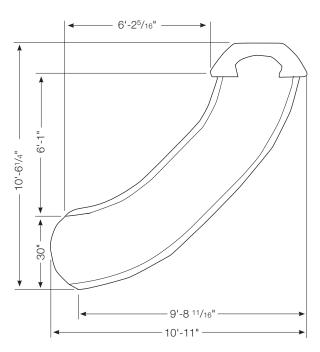
## **Slide Color**

TAUPE

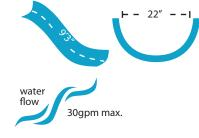
PEWTER GRAY

Due to printing technology, actual color may differ.

Adult supervision required at all times when children are using this slide.



**Flume Details** 



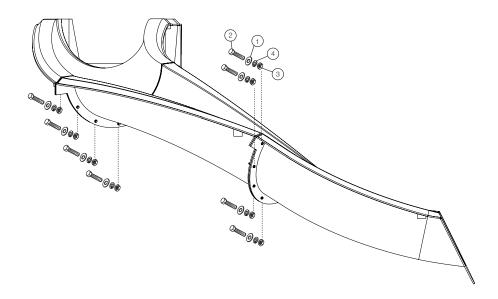


All S.R.Smith, LLC swimming pool slides fully comply with Consumer Products Safety Commission (CPSC) mandatory safety Standard for Swimming Pool Slides (16 CFR 1207) and are certified by independent third party testing labs. The installer or enduser is responsible for complying with local building codes for the location, installation, construction or assembly of these slides. S.R.Smith, LLC makes no representations that the location, installation, construction or assembly of its slides meet local building codes.

With its long, extra deep runway and cascades of rushing water, the BigRide is a perfect landscape slide.

- 5'6'' in height
- Available with a right or left curved flume
- Accommodates sliders up to 250 lbs/113kg
- 30 gpm max. water delivery system can be plumbed through the pool's return line
- Heavy-duty fiberglass gelcoat construction for maximum durability
- Designed for quick, easy assembly with a 3-piece flume for easy assembly and shipping
- Intended for in-ground residential swimming pools only

		Shipping			
Model No.	Description	Weight	Length	Width	Height
BR-2R-TP	Taupe, Right Curve				
BR-2L-TP	Taupe, Left Curve	300 lbs	52"	76"	37"
BR-2R-PG	Pewter Gray, Right Curve	137kg	132cm	193cm	94cm
BR-2L-PG	Pewter Gray, Left Curve				



Кеу	Part No.	Description	Kit A
Kit A	69-209-163	BigRide Hardware Kit (included)	
1		3∕8" Flat Washer	•
2		3/8" x 13/4" Hex Head Cap Screw	•
3		3∕8" Hex Nut	•
4		3∕8" Lock Washer, Split	•
		5/16" x 1" Hex Washer Head Screw	•
	09-707	Sikaflex 291 (10oz.) Gasket Caulk	

Requires 11/2" PVC pipe for water delivery – not included

